

Vocabulary

Morphemic Elements

Build-A-Word



Objective

The student will identify the meaning of words with affixes.



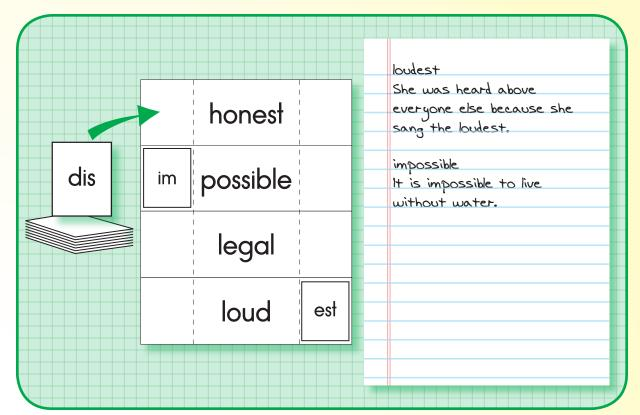
Materials

- Base word work boards (Activity Master V.012.AM1a V.012.AM1c)
- ▶ Affix cards (Activity Master V.012.AM2)
- Paper
- Pencil



Students add affixes to make words and use new words in sentences.

- 1. Place affix cards face down in a stack. Place the base word work boards face up in a row.
- 2. Student selects the top card from the stack and says the name of the affix (e.g., dis).
- 3. Finds the base word that, when the affix is added, will make a real word (e.g., honest).
- 4. Places the affix next to the base word and reads the new word (i.e., dishonest).
- 5. Writes new word on the paper. Writes a sentence that demonstrates the meaning of the word.
- 6. Teacher evaluation



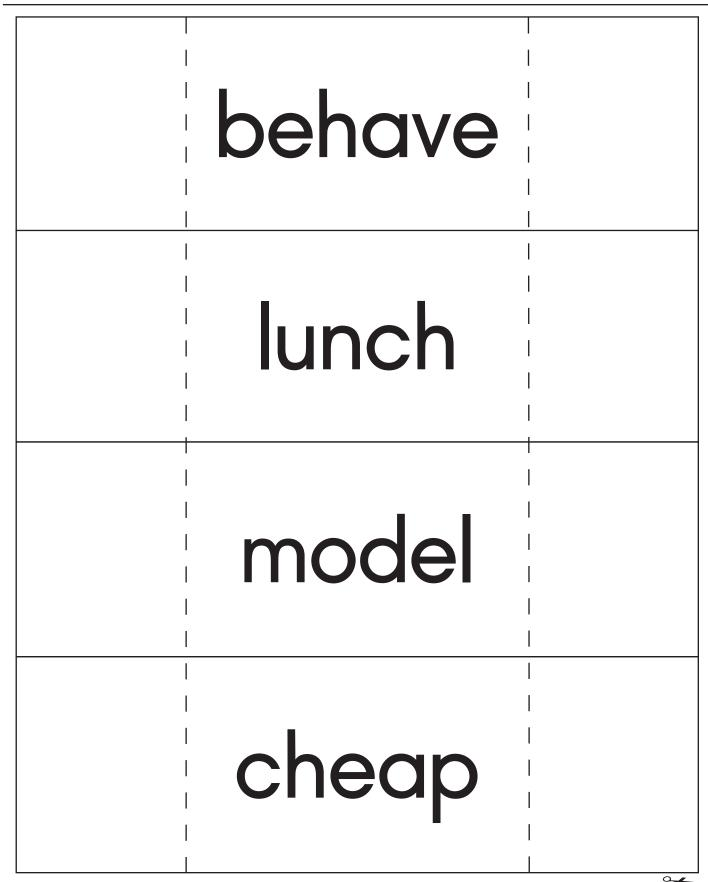


Extensions and Adaptations

- Sort affixes into prefixes and suffixes.
- Use other base words and affixes.
- Read sentences to other student and identify the words with affixes.

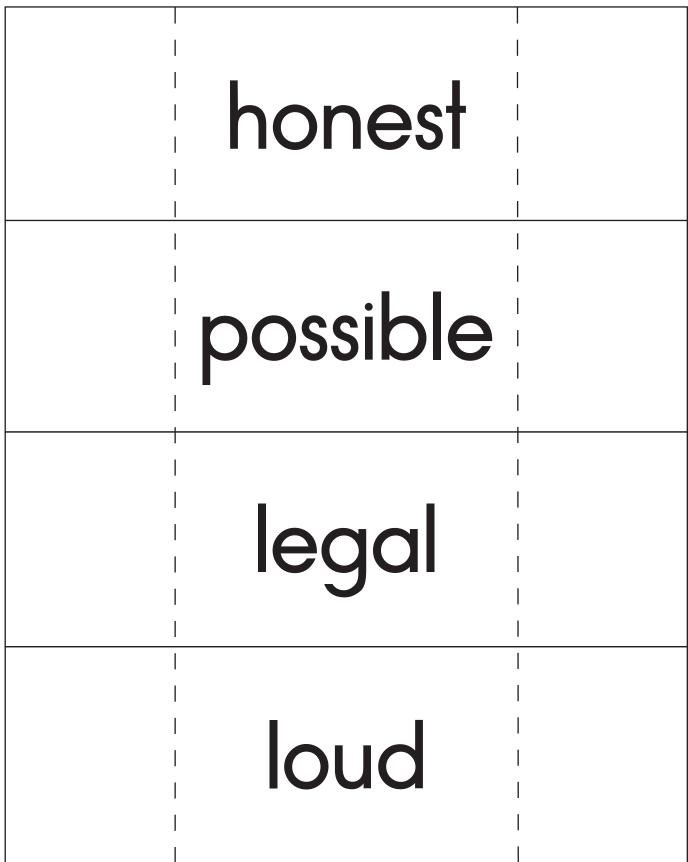


Build-A-Word V.012.AMIa





V.012.AMIb Build-A-Word





Build-A-Word V.012.AMIc

ripe wonder cook protect



V.012.AM2 Build-A-Word

pre	un	im	mis
est	re	ful	er
es	il	dis	or